

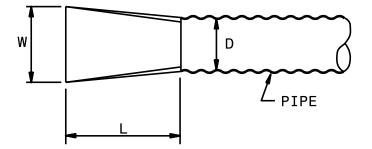
STEEL END SECTION

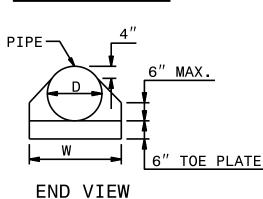
310.04

STEEL END SECTION

NOTE: PREFABRICATED STEEL END SECTION AND ALL PARTS WILL MEET THE REQUIREMENTS OF AASHTO M-218.

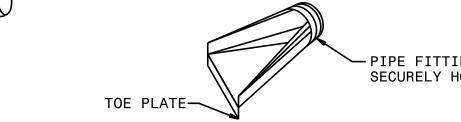






ISOMETRIC VIEW

SIDE VIEW



VARIABLE SLOPE

PIPE FITTING REQUIRED TO SECURELY HOLD SECTION

VARIABLE SLOPE MAX. 6″ n <u>TOE</u> PLATE PIPE

THICK. GAGE W D 18" 2'-0" 16 MIN. 2'-8" 24″ 4'-8" 2'-6" 16 MIN. 3'-0" 30" 6'-8" 16 MIN.

REINFORCED EDGE FULL LENGTH OF END SECTION AND TOE PLATE

6″

ROADWAY CROSS PIPE TYPICAL SECTION

VARIABLE SLOPE

CROSS PIPE

VARIABLE ROADWAY WIDTH

END TREATMENT DIMENSIONS

H CAROLINA TRANSPORTATION V OF HIGHWAYS IGH, N.C. STATE DIVISION OF RALEIGH NORTH ЧО -24 DEPT PIPE 30″ FOR SECTION 18″ STANDARD DRAWING FOR ĒND SECTION PIPE

STEEL

PREFABRICATED

SHEET 1 OF 1

310.05

ROADWAY **CROSS**

Я

